

www.LansdaleValve.com

SINGLE CLAPPER SIAMESE

MODEL SC21S







4" x 2½" x 2½"

FEATURES:

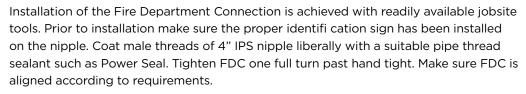
Size: 4" IPS Outlet, (2) 21/2" Inlets

Type: Straight Pattern **Material:** B16 Brass*

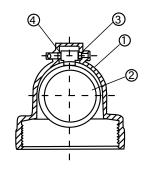
Finishes: Rough Brass Polished Chrome

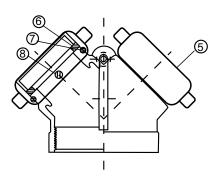
The Straight Pattern Fire Department Connection is UL Listed and FM Approved. Manufactured from brass* components to increase service life. The single clapper design features brass clapper and brass seats within a cast brass body. The $2\frac{1}{2}$ " inlets are pin lug design for ease of use and compatibility with local fire service districts. Swivel gaskets are included. Breakable caps or plugs should be installed to protect threads and prevent debris from being accidently introduced into the water way.

INSTALLATION



*DO NOT OVER TIGHTEN. OVERTIGHTENING MAY CAUSE SEVERE STRETCHING AND POSSIBLE CRACKING OF THE OF THE FDC BODY.





MATERIAL LIST		
NUMBER	DESCRIPTION	MATERIAL
1	Straight Single Clapper Body	Brass
2	Clapper	Brass
3	Hinge Pin	Stainless Steel
4	O-Ring	Vulcanized Rubber
5	House Coupling	Brass
6	Rubber Facing	Vulcanized Rubber
7	Ball Bearings	
8	Screw	Brass Rod

PROJECT	APPROVAL STAMP
PROJECT:	☐ APPROVED
ADDRESS:	☐ APPROVED AS NOTED
ENGINEER:	☐ NOT APPROVED
SUBMITTAL DATA:	REMARKS:
NOTES 1:	
NOTES 2:	

Revision: 4/2020